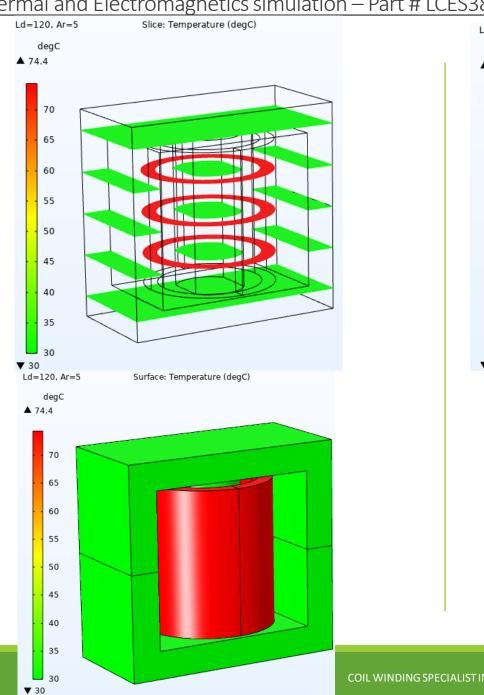
#### Thermal and Electromagnetics simulation – Part # LCES38A22-200M-400AH – Current rated 400A @ 10kHz

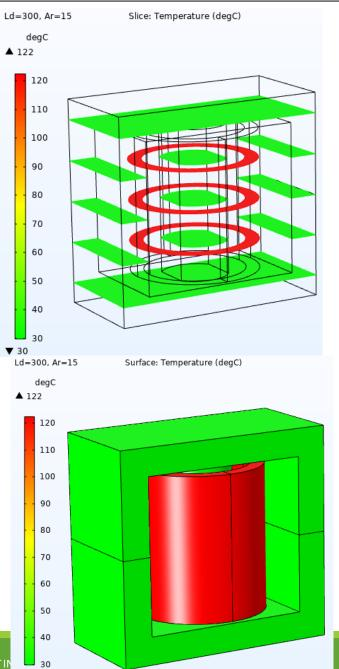
▼ 30



Current 30% (120A)

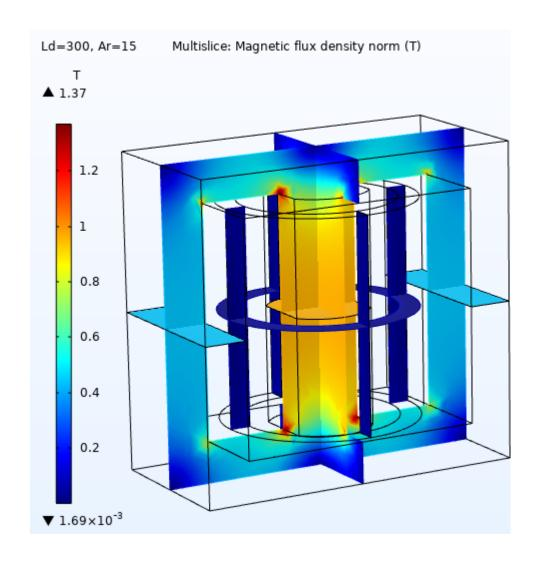
No Airflow

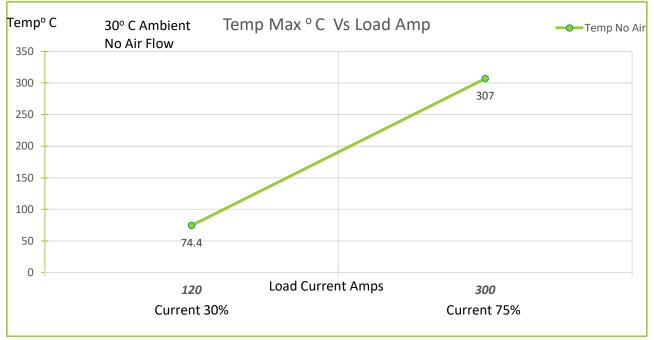
Natural convection

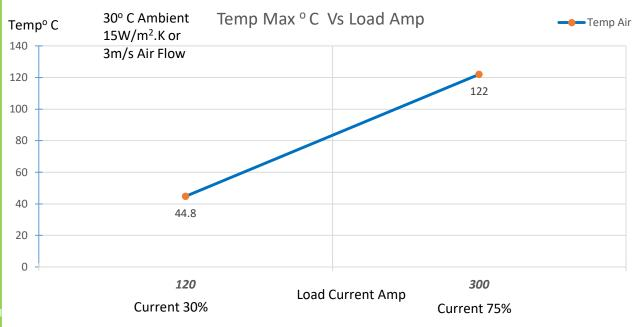


Current 75% ( 300A) 15 W/ (m<sup>2</sup>K) or 3 m/s air flow.

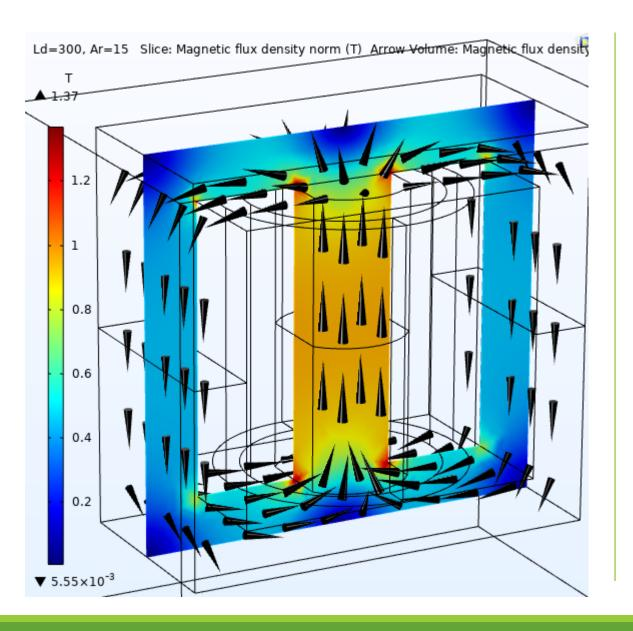
## <u>Thermal and Electromagnetics simulation – Part # LCES38A22-200M-400AH – Current rated 400A @ 10kHz</u>

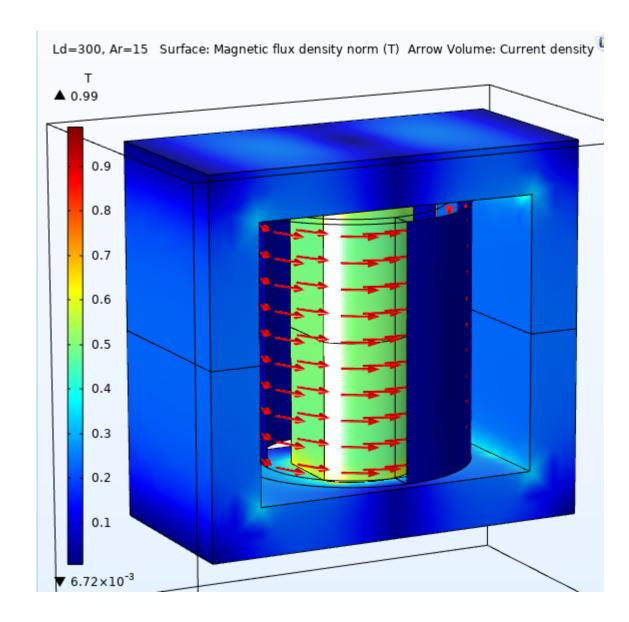






## Thermal and Electromagnetics simulation – Part # LCES38A22-200M-400AH – Current rated 400A @ 10kHz





# Abbreviations

Ld : Current rated Amps

Ar : Airflow

W/m<sup>2</sup>.K : Watts / Sq meter .Kelvin – Heat Convection rate

m/s : Meter/ Second - Airflow

degC : Temperature in Deg C

T : Tesla – Magnetic Flux density

Temp : Temperature

Temp max: Temperature Maximum

Amb : Ambient Temperature

Amps : Ampere Load current.

Slice : Sectional view

#### Disclaimer:

<sup>-</sup>Simulation MODEL is an effective tool for evaluating product performance by simulation; however, it does not simulate product performance in all test environments and is not intended to be a replacement for testing of the actual device by means of a test board or otherwise.

<sup>-</sup> Simulation results are for reference purposes only; CUSTOMER shall perform thorough testing using the actual device.